Lead-Based Paint Enrollment Survey for Childcare Facilities















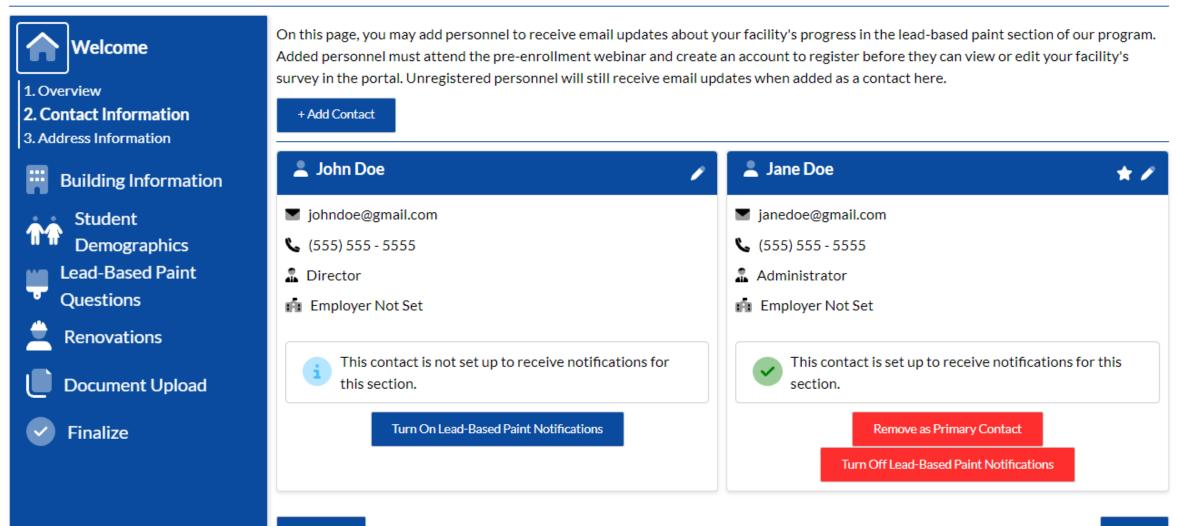
Welcome





Welcome	Welcome
2. Contact Information	The lead-based paint enrollment survey will walk you through a series of questions related to your facility and will gather information on any lead-based paint hazards in your building(s).
3. Address Information	There are seven sections to the survey:
Building Information	1. Welcome
🛓 🛓 Student	2. Building Information
T Demographics	3. Student Demographics
Lead-Based Paint	4. Lead-Based Paint Questions
Questions	5. Renovations
🚊 Renovations	6. Document Upload
Document Upload	7. Finalize
	You must save your progress on each page. You can sign out and come back to complete your enrollment survey at any time.
Finalize	Your enrollment is not finished until you complete the survey and submit it.
	Click the Next button below to begin.
	Note that the asbestos and lead in water surveys are in other sections and must be completed separately.
	Previous





Previous



Overview Contact Information Address Information

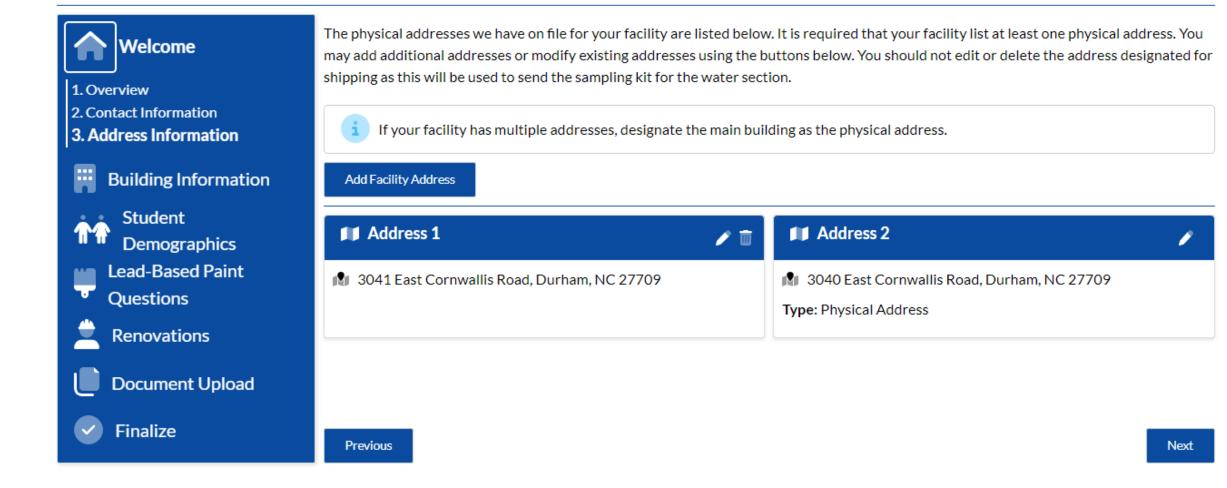
	Building Information
Л́1	Student Demographics
Ų	Lead-Based Paint Questions
	Renovations
	Document Upload

\sim	Fina	1170
	1 11 14	1120

First Name	Last Name
Enter the contact's first name	Enter the contact's last name
Email	
Enter the contact's email	
Direct Phone Number	
Enter the contact's phone number	
Title	
Select	
Is this person a primary contact for your facilit The primary contact(s) will receive the call to schedul	
Select an option	

Add Contact







1. Overview 2. Contact Information **3. Address Information**

 Building Information
 Student Demographics
 Lead-Based Paint Questions
 Renovations
 Document Upload
 Finalize

Add Facility Address

The physical addresses we have on file for your facility are listed below. It is required that your facility list at least one physical address. You may add additional addresses or modify existing addresses using the buttons below. You should not edit or delete the address designated for shipping as this will be used to send the sampling kit for the water section.

Address

Enter your current address...

Address Details

Enter your detail (apt, suite, unit, building, floor, etc)...

City	State		ZIP Code	
Enter your city	Select	~	Enter your ZIP code	
Address Types				
Select				~
Save Address Cancel				

Previous



Building Information





Building Information

In this section, we will collect general information about your facility and details about your building(s).

Click the Next button below to continue.

Document Upload

Demographics Lead-Based Paint

Welcome

Building Information

1. Overview

3. Buildings

ሰብ

۲

2. Center Information

4. Center Scheduling

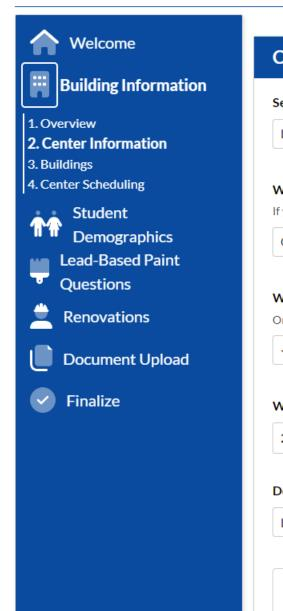
Student

Questions

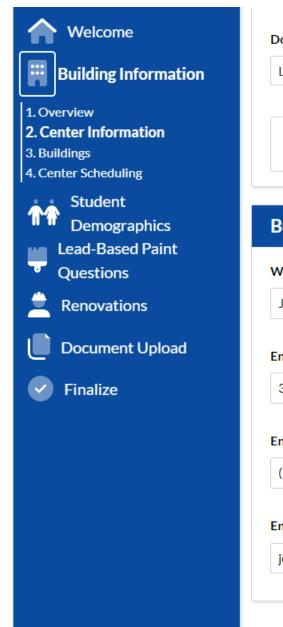
Renovations

Finalize

Previous



Center Information	
elect the type of licensed child care facility you operate:	
Licensed center that is not a franchise and is not home operated	V
What turns of shild some normality do you have?	
Vhat type of child care permit do you have? You have a temporary license select the type of license plan to get.	
Center License	
Vhat is the size of your facility? Only include areas that are licensed as a child care facility	
<2,500 sq ft	
Vhat year did the program start operating in this building?	
2000	
Does your facility own or lease your building(s)?	
Lease	~
It is your responsibility to contact your building owner and keep them informed throughout program participation. for assistance if you do not know the answer to any questions.	Ask



Does your facility own or lease your building(s)?

Lease

It is your responsibility to contact your building owner and keep them informed throughout program participation. Ask for assistance if you do not know the answer to any questions.

Building Owner Information

Who owns the building? (Name of Person or Company)

John Doe

Enter the building owner's address:

3042 East Cornwallis Road

Enter the building owner's phone number:

(555) 555 - 5555

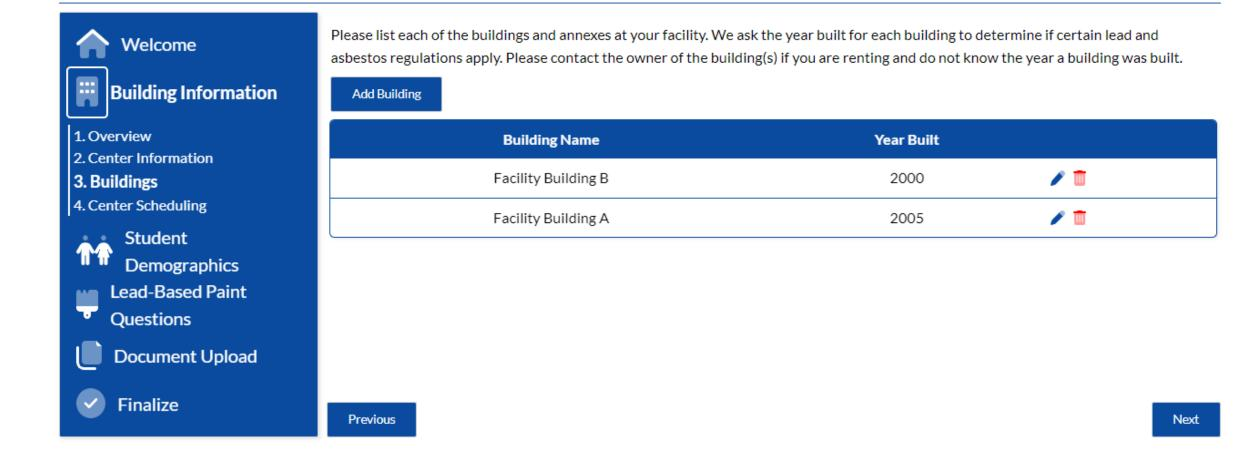
Enter the building owner's email address:

johndoe@gmail.com

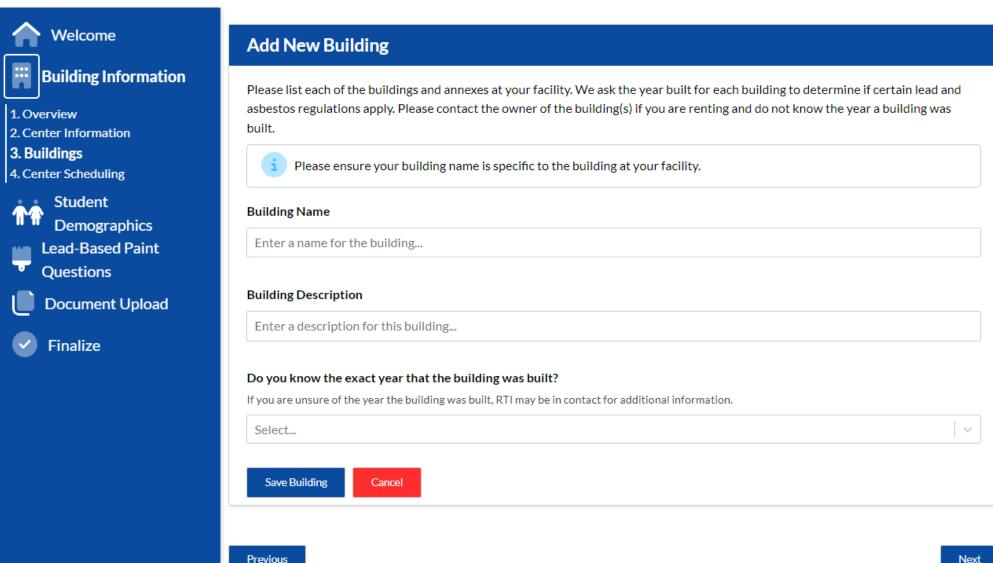
Previous

 \sim











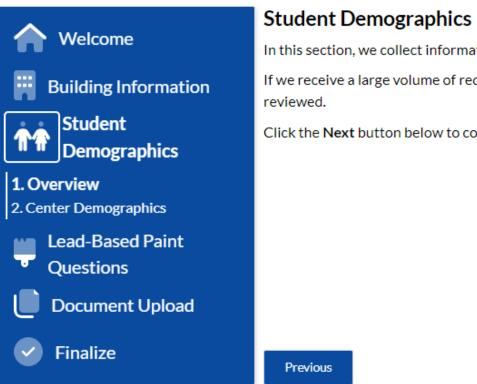
Welcome	Scheduling	
Building Information	Does your facility close at any time? (Select all that apply)	
1. Overview 2. Center Information	Select	~
3. Buildings 4. Center Scheduling	Yes - weekends	
Student	Yes - evenings	
Demographics Lead-Based Paint	Yes - summer Yes - vacation/holiday breaks	
Questions	Yes - after school	
Document Upload	No	
Finalize	Previous	Next



Student Demographics







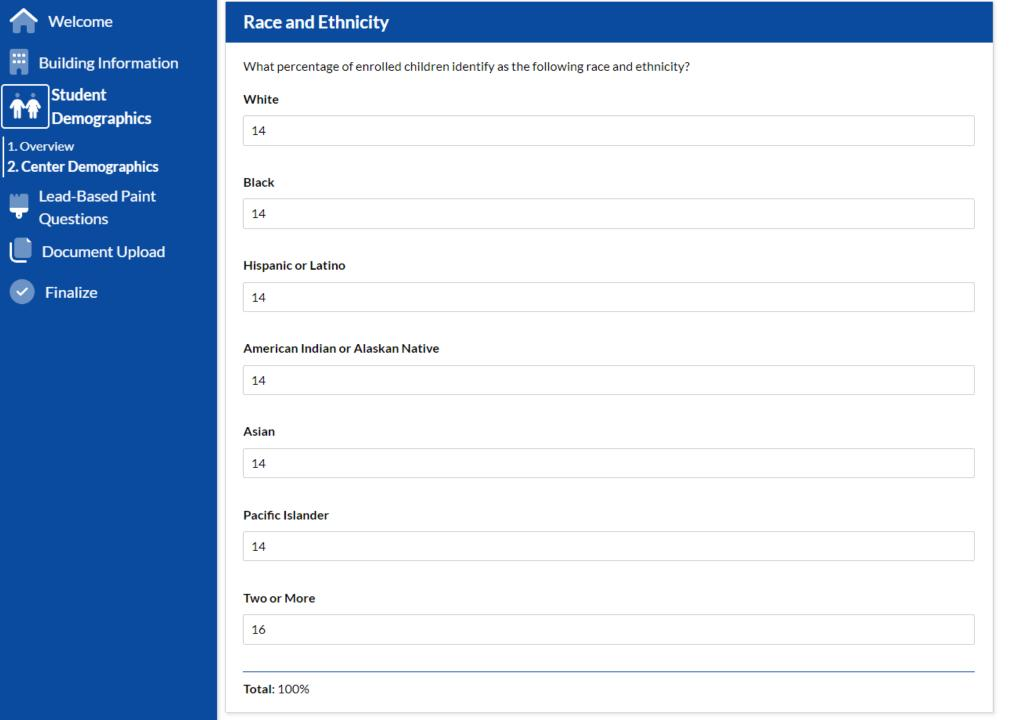
In this section, we collect information on student demographic and socioeconomic information.

If we receive a large volume of requests in a short period of time, these answers will be used to help prioritize when enrollment surveys are

Click the Next button below to continue.



Welcome	Student Enrollment	
Building Information	How many children are enrolled full time?	
Student Demographics	14	
Overview Center Demographics	How many children are enrolled part time?	
Lead-Based Paint Questions	14	
Document Upload	What is the age group of the youngest children at your facility?	
Finalize	1 to 2 years	
	What is the age group of the oldest children at your facility?	
	2 to 3 years	
	What percentage of enrolled children are eligible for free and reduced lunch?	
	14	
	What percentage of enrolled children have subsidies, discounts, or scholarships for childcare?	
	14	



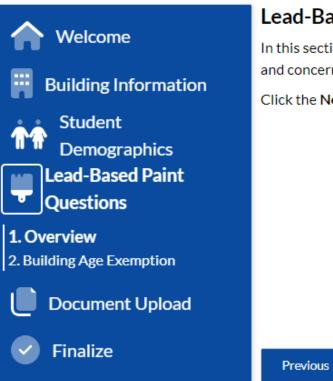
በቁ



Facility Eligible for Full Building Age Exemption







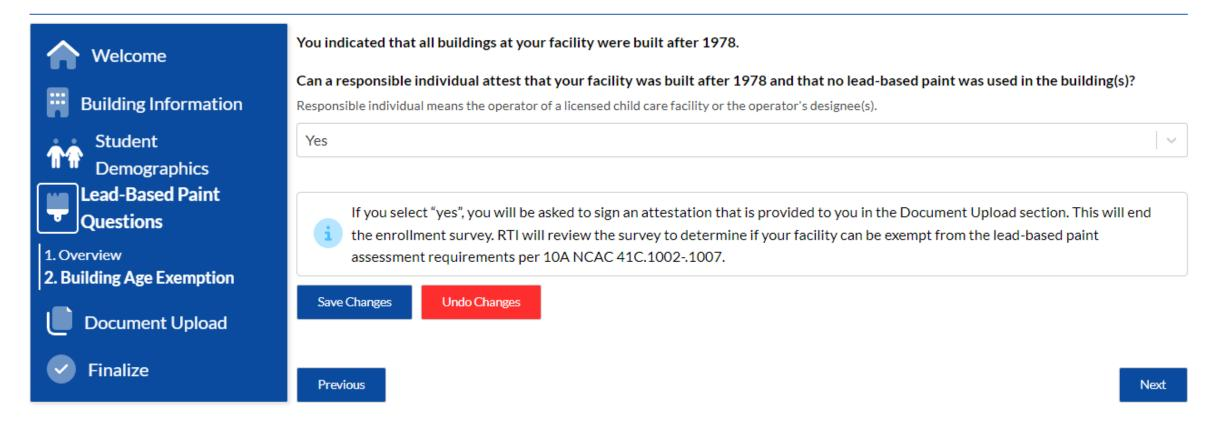
Lead-Based Paint Questions

In this section, we will collect information about lead-based paint in your facility, previous lead-based paint inspections or risk assessments, and concerns about lead exposure.

Click the Next button below to continue.

Next







Welcome Building Information Student Demographics Lead-Based Paint Questions Document Upload 1. Overview Lead-Based Paint-Free

2. Lead-Based Paint-Free Attestation for New Facilities 3. Property Tax Record

Finalize

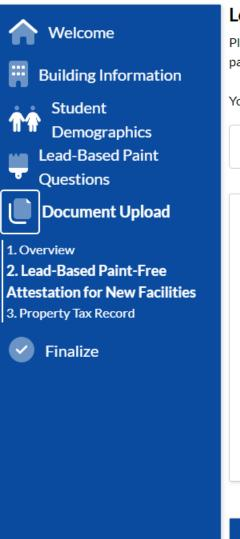
Previous

In this section, you will be instructed to upload any documents that were indicated as available for electronic upload throughout the survey.

.pdf document type is recommended

Click the Next button below to continue.

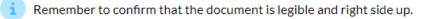
Document Upload



Lead-Based Paint-Free Attestation for New Facilities

Please download, complete, and upload the signed attestation to certify that the listed facilities were built after 1978 and no lead-based paint was used in any buildings.

You can download a fillable PDF here or a word document to add more rows here.



You have not uploaded a lead-based paint-free attestation yet. Please add one below.

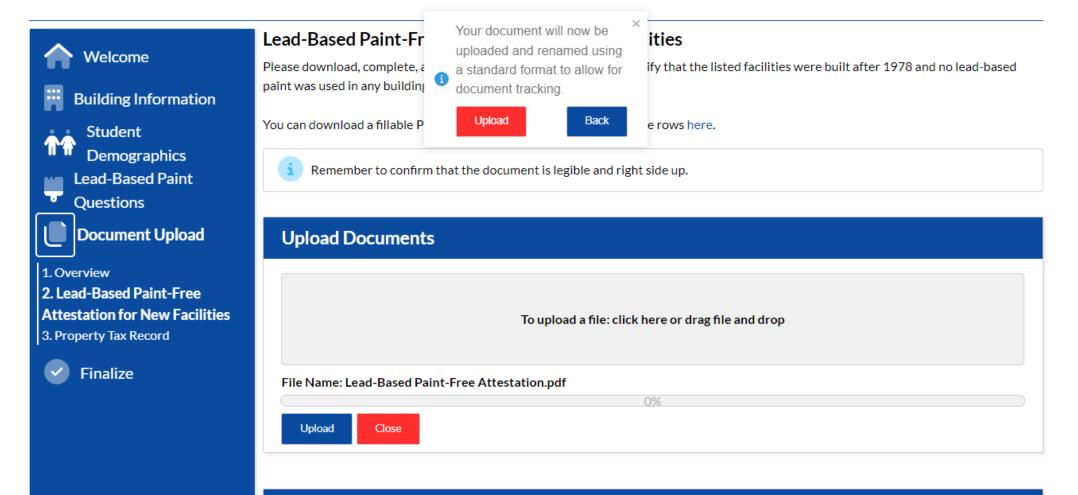
Ο

 \mathbb{Z}

Add Documents

Disclaimer

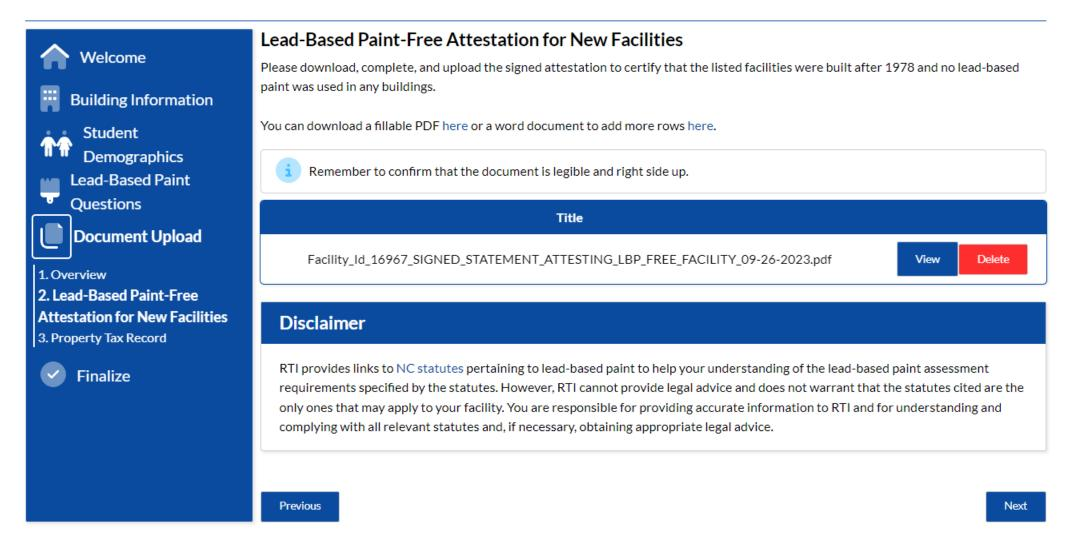
RTI provides links to NC statutes pertaining to lead-based paint to help your understanding of the lead-based paint assessment requirements specified by the statutes. However, RTI cannot provide legal advice and does not warrant that the statutes cited are the only ones that may apply to your facility. You are responsible for providing accurate information to RTI and for understanding and complying with all relevant statutes and, if necessary, obtaining appropriate legal advice.

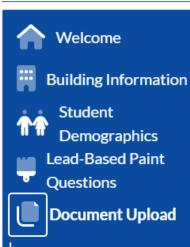


Disclaimer

RTI provides links to NC statutes pertaining to lead-based paint to help your understanding of the lead-based paint assessment requirements specified by the statutes. However, RTI cannot provide legal advice and does not warrant that the statutes cited are the only ones that may apply to your facility. You are responsible for providing accurate information to RTI and for understanding and complying with all relevant statutes and, if necessary, obtaining appropriate legal advice.







1. Overview

2. Lead-Based Paint-Free Attestation for New Facilities **3. Property Tax Record**

Finalize

Property Tax Record

Please upload a property tax record that clearly displays the year your facility was built. If you need help finding this document, see the instructions at the bottom of this page.

Remember to confirm that the document is legible and right side up.



You have not uploaded a property tax record. Please add one below.

Add Documents

Need Help?

If you don't have a property tax record available, please use the following link to your county's tax record map and search for your address: Link

Instructions: Search by address, then click print.

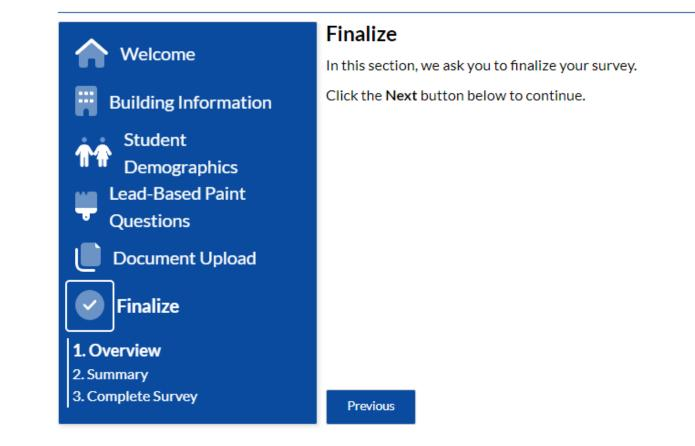
You can also call your county tax office for more information.

Do you need help finding your property tax document?

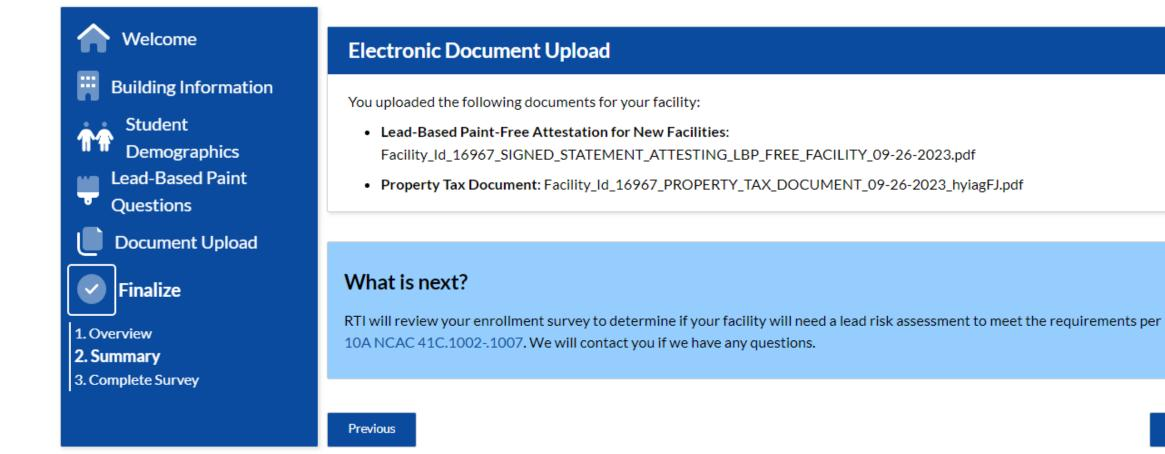
If you are having trouble finding your property tax document you may select yes to continue without uploading it. Please note that this will cause a delay in the process and may require additional communication

No











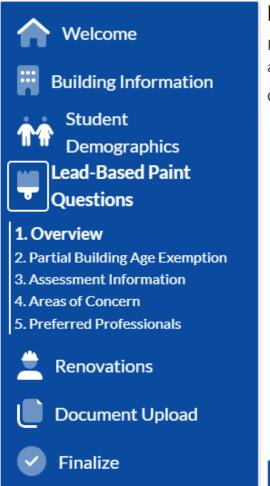
A	Finalize
Welcome Building Information	Finalize and submit the enrollment survey. If you are not ready to submit, you may return to any section of the survey by selecting its name. Your progress will be saved, but you will have to continue through the survey from the point at which you stopped.
Student	You will receive an email confirmation that your enrollment survey was received within 24 hours. If you do not get an email confirmation, please ensure your enrollment survey was submitted by logging back into the portal to check that you clicked submit.
Lead-Based Paint	You must click the blue "submit enrollment survey" button to complete the enrollment. If you do not, your work will be saved but you will not move onto the review stage.
Cuestions	Thank you for completing this survey!
Document Upload	I certify that to the best of my knowledge, all documents I upload are authentic and complete. RTI is not liable for my intentional misconduct or negligence.
Finalize	Select
1. Overview 2. Summary 3. Complete Survey	I certify that the documents I upload are legible, right side up, and uploaded in full.
	Select V
	Submit Enrollment Survey
	Previous



Facility Eligible for Partial Building Age Exemption







Lead-Based Paint Questions

In this section, we will collect information about lead-based paint in your facility, previous lead-based paint inspections or risk assessments, and concerns about lead exposure.

Click the Next button below to continue.

Previous



You indicated that some buildings at your facility were built after 1978.

Can a responsible individual attest that the building(s) were built after 1978 and that no lead-based paint was used in the building(s)?

Building Information Responsible individual means the operator of a licensed child care facility or the operator's designee(s).

Yes

Previous



=

Demographics Lead-Based Paint Questions

Welcome

1. Overview 2. Partial Building Age Exemption

- 3. Assessment Information
- 4. Areas of Concern
- 5. Preferred Professionals

Renovations



Document Upload

Finalize

If you select "yes", you will be asked to sign an attestation that is provided to you in the Document Upload section. RTI will review the attestation to determine if the building(s) can be exempt for the lead-based paint assessment requirements per 10A NCAC 41C.1002-.1007





 \sim



Facility Had Prior Lead-Based Paint Assessment

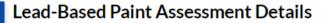
[But Facility <u>NOT</u> Eligible for Full Building Age Exemption]





Welcome	Has your facility already been assessed by a certified professional for lead-based paint? Do not include assessments conducted by uncertified personnel using lead test kits. The inspection or assessment must have been conducted by a certific professional.	ed
	Yes	
Student Demographics	Was the most recent lead-based paint assessment within the past three years?	
Questions	Yes	\sim
 Overview Partial Building Age Exemption Assessment Information Areas of Concern Preferred Professionals 	Does your facility have any known lead-based paint hazards that were identified by the certified professional? Yes	~
Renovations	Please describe if anything is currently being done to reduce exposure to the lead-based paint hazards. Example: Lead-based paint monitoring program with local health department	
Document Upload		
Finalize	Save Changes Undo Changes	
	Previous	ext





Please provide details on your facility's most recent lead-based paint assessment. Do not include assessments conducted by uncertified personnel using lead test kits. The assessment must have been conducted by a certified professional.



Welcome

1. Overview

2. Partial Building Age Exemption

Building Information

- 3. Assessment Information
- 4. Assessment History
- 5. Risk Assessment
- 6. Mitigation/Abatement
- 7. Areas of Concern
- 8. Preferred Professionals



Finalize

Ĵ

No prior lead-based paint assessments have been recorded for this facility.

Add Assessment Record

Welcome

Building Information

Student Demographics Lead-Based Paint Questions

Overview
 Partial Building Age Exemption
 Assessment Information
 Assessment History
 Risk Assessment
 Mitigation/Abatement
 Areas of Concern
 Preferred Professionals
 Renovations

Document Upload

Previous

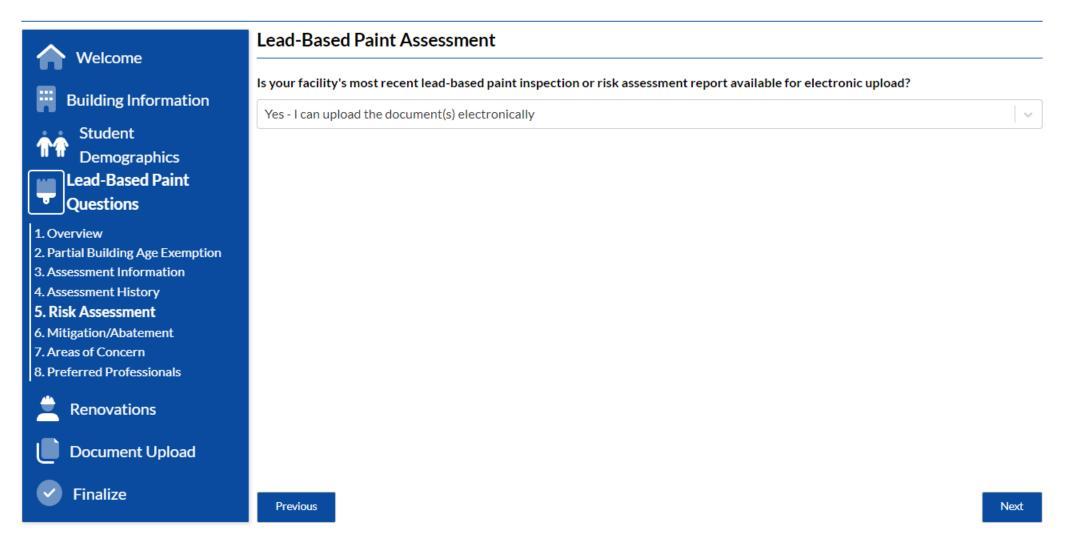
✓ Finalize

Add Assessment Record	
Date	
mm/dd/yyyy	•
Туре	
Select	~
Area	
Select	~
Risk Assessor Name	
Enter the name of the risk assessor	
Company	
Select the company that performed the assessment	~
Save Assessment Cancel	

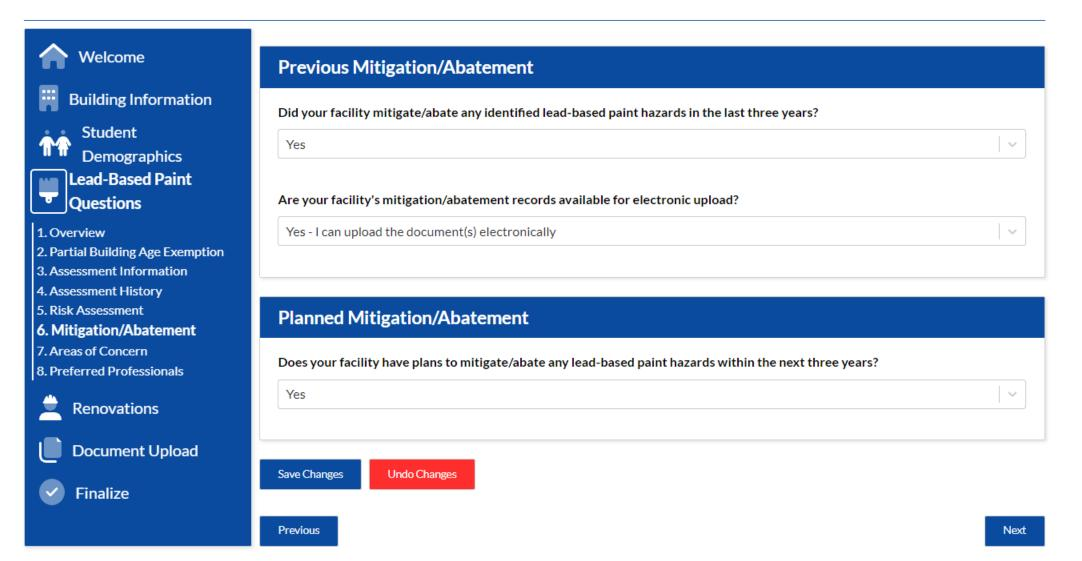


Welcome Building Information	Lead-Based Paint Assessment Details Please provide details on your facility's most recent lead-based paint assessment. Do not include assessments conducted by uncertified personnel using lead test kits. The assessment must have been conducted by a certified professional. Add Assessment Record				
Demographics	Most Recent Assessment Date	Area	Risk Assessor Name	Company	Building(s)
Lead-Based Paint Questions	2018-01-06	Whole Facility	Jane Risk	ACCREDITED IN-HOUSE STAFF	N/A 🥒 🚺
1. Overview					
2. Partial Building Age Exemption 3. Assessment Information					
4. Assessment History					
5. Risk Assessment 6. Mitigation/Abatement					
7. Areas of Concern					
8. Preferred Professionals					
Document Upload					
Finalize	Previous				Next





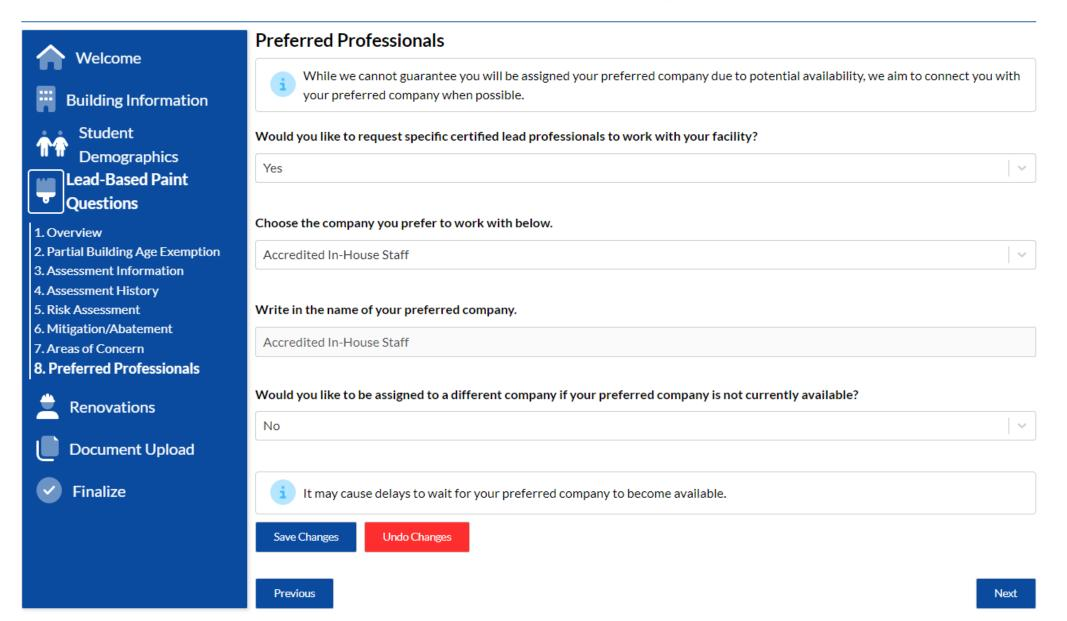






	Areas of Concern			
Welcome	Are there any areas in your facility where you are concerned about exposure to lead-based paint?			
Building Information	Yes	~		
Student				
Π π Demographics	Please describe areas of concern:			
Lead-Based Paint	Example: Peeling paint in room 101 in building A			
Questions				
1. Overview				
2. Partial Building Age Exemption				
3. Assessment Information				
4. Assessment History	Save Changes Undo Changes			
5. Risk Assessment				
6. Mitigation/Abatement				
7. Areas of Concern				
8. Preferred Professionals				
🚊 Renovations				
Document Upload				
Finalize				
	Previous	Next		







Renovations

In this section, we will collect general information about any previous or upcoming renovations.

Click the Next button below to continue.

Document Upload

Welcome

Student

Questions

Renovations

2. Renovation Information

Building Information

Demographics

Lead-Based Paint

....

Т́т́

۲

Finalize

1. Overview

Previous



	Renovations		
Welcome	Has your facility gone through major renovations since the most recent lead-based paint assessment was conducted?		
Building Information	Yes	~	
Student Demographics	Does your facility have any upcoming renovations planned or scheduled?		
Lead-Based Paint Questions	Yes	~	
Renovations	When are the renovations scheduled?		
1. Overview	mm/dd/yyyy		
2. Renovation Information			
Document Upload	Please provide a brief description of the planned renovations.		
Finalize		11	
	This field is required		
	Save Changes Undo Changes		
	Previous	Next	



Document Upload

In this section, you will be instructed to upload any documents that were indicated as available for electronic upload throughout the survey.

.... **Building Information**

Welcome

Student ሰብ Demographics

Lead-Based Paint

77 Questions

Renovations

Document Upload

1. Overview

- 2. Lead-Based Paint-Free Attestation for New Buildings
- 3. Lead-Based Paint Report
- 4. Mitigation/Abatement Records
- 5. Property Tax Record



Finalize

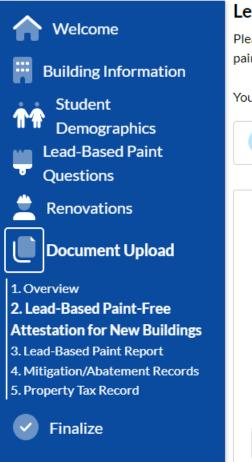
Previous



.pdf document type is recommended

Click the Next button below to continue.





Lead-Based Paint-Free Attestation for New Buildings

Please download, complete, and upload the signed attestation to certify that the listed buildings were built after 1978 and no lead-based paint was used in any buildings.

You can download a fillable PDF here or a word document to add more rows here.

Remember to confirm that the document is legible and right side up.

You have not uploaded a lead-based paint-free attestation yet. Please add one below.

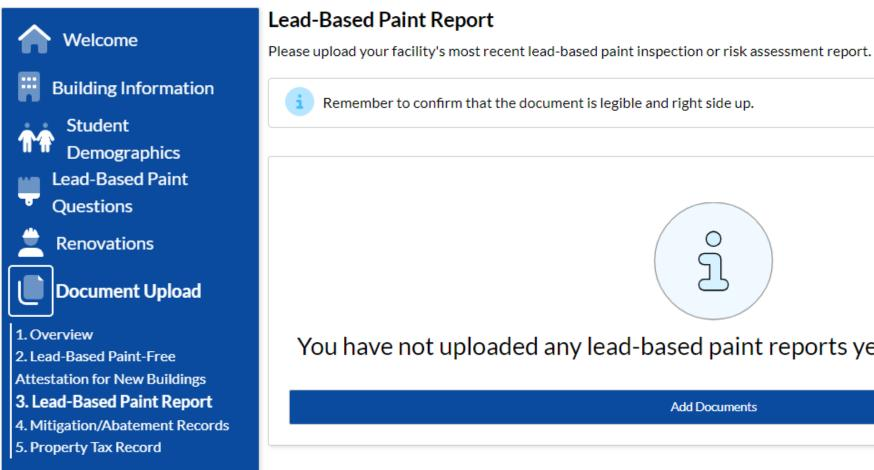
ົງ

Add Documents

Disclaimer

RTI provides links to NC statutes pertaining to lead-based paint to help your understanding of the lead-based paint assessment requirements specified by the statutes. However, RTI cannot provide legal advice and does not warrant that the statutes cited are the only ones that may apply to your facility. You are responsible for providing accurate information to RTI and for understanding and complying with all relevant statutes and, if necessary, obtaining appropriate legal advice.





Finalize

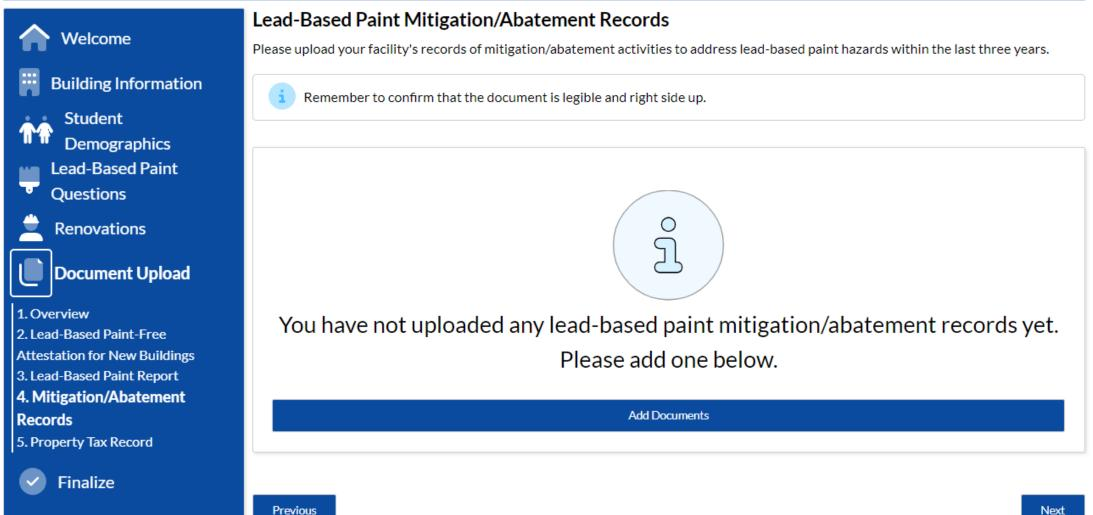


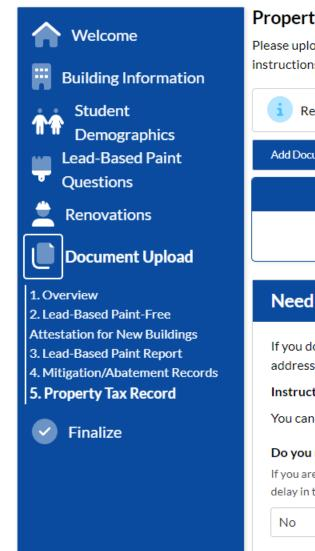
Remember to confirm that the document is legible and right side up.

You have not uploaded any lead-based paint reports yet. Please add one below.

Add Documents







Property Tax Record

Please upload a property tax record that clearly displays the year your facility was built. If you need help finding this document, see the instructions at the bottom of this page.

Remember to confirm that the document is legible and right side up.

Add Documents

Title		
Facility_Id_16967_PROPERTY_TAX_DOCUMENT_09-26-2023_hyiagFJ.pdf	View	Delete

Need Help?

If you don't have a property tax record available, please use the following link to your county's tax record map and search for your address: Link

Instructions: Search by address, then click print.

You can also call your county tax office for more information.

Do you need help finding your property tax document?

If you are having trouble finding your property tax document you may select yes to continue without uploading it. Please note that this will cause a delay in the process and may require additional communication

 \sim



Welcome
Building Information
Student Demographics Lead-Based Paint
Questions
Renovations
Document Upload
Finalize
1. Overview 2. Summary 3. Complete Survey

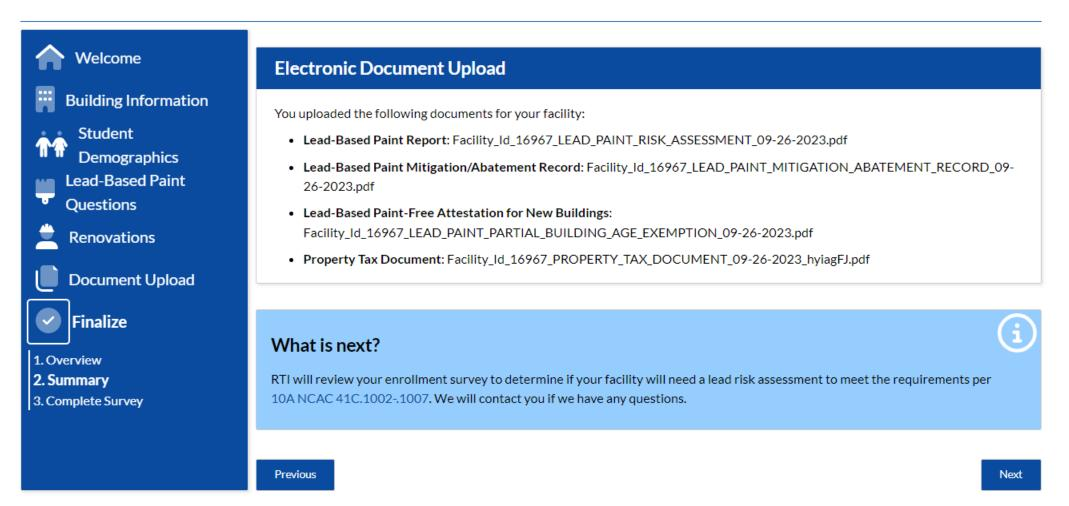
Finalize

In this section, we ask you to finalize your survey.

Click the Next button below to continue.









A		Finalize		
	Welcome Building Information	Finalize and submit the enrollment survey. If you are not ready to submit, you may return to any section of the survey by selecting its name. Your progress will be saved, but you will have to continue through the survey from the point at which you stopped.		
	Student	You will receive an email confirmation that your enrollment survey was received within 24 hours. If you do not get an email confirmation, please ensure your enrollment survey was submitted by logging back into the portal to check that you clicked submit.		
	Demographics Lead-Based Paint	You must click the blue "submit enrollment survey" button to complete the enrollment. If you do not, your work will be saved but you will no move onto the review stage.	ot	
-	Questions	Thank you for completing this survey!		
	Renovations	I certify that to the best of my knowledge, all documents I upload are authentic and complete. RTI is not liable for my intentional misconduct or negligence.		
	Document Upload	Select	,	
	Finalize			
1.0	verview	I certify that the documents I upload are legible, right side up, and uploaded in full.		
	mmary omplete Survey	Select		
		Submit Enrollment Survey		
		Previous		

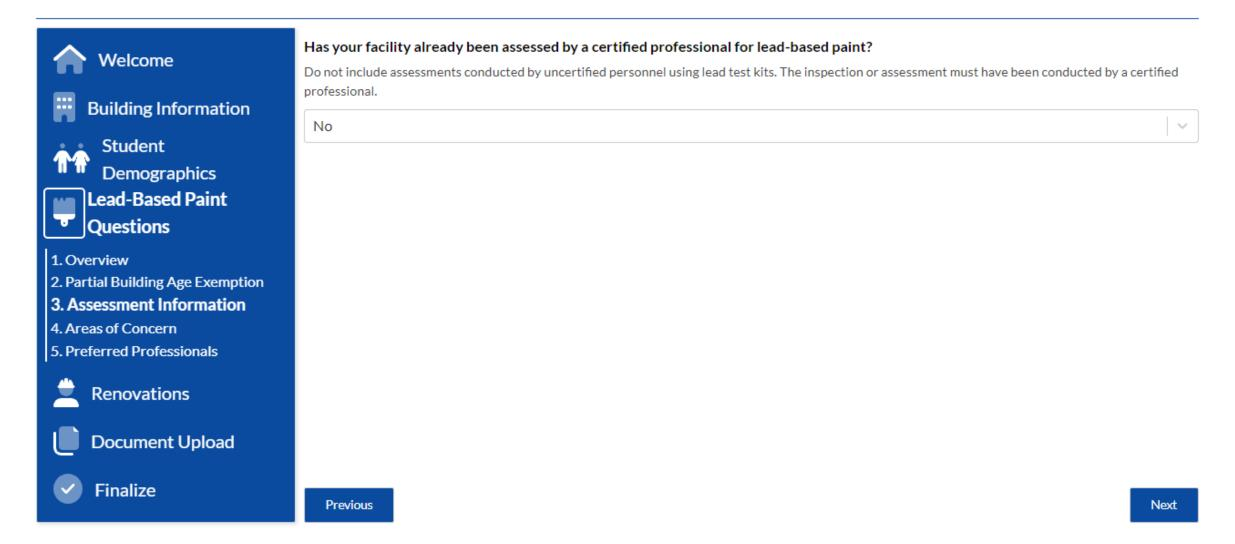


Facility Had <u>NO</u> Prior Lead-Based Paint Assessment

[And Facility <u>NOT</u> Eligible for Full Building Age Exemption]



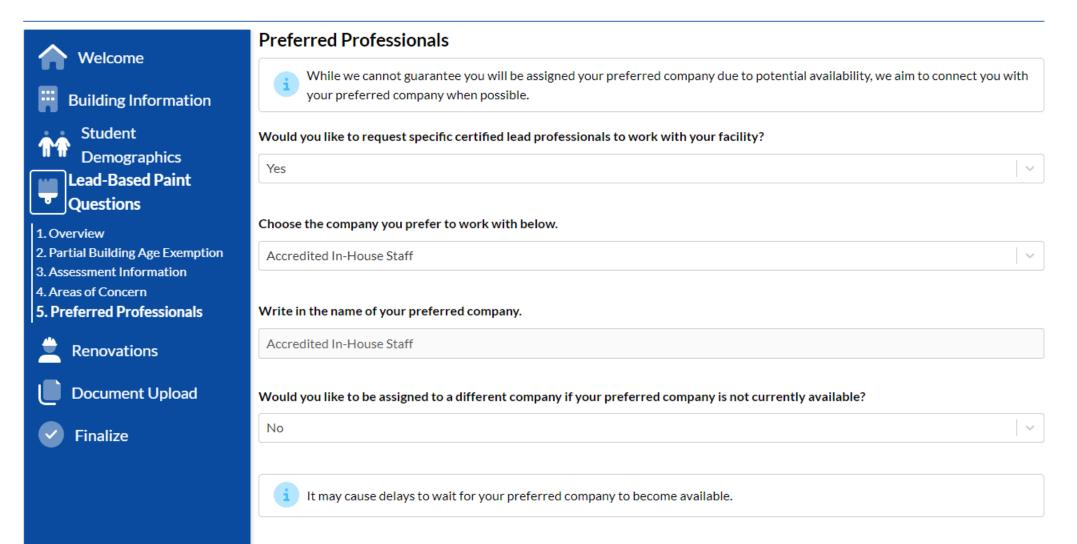






	Areas of Concern		
Welcome	Are there any areas in your facility where you are concerned about exposure to lead-based paint?		
Building Information	Yes	~	
Student Demographics Lead-Based Paint Questions	Please describe areas of concern: Example: Peeling paint in room 101 in building A		
 1. Overview 2. Partial Building Age Exemption 3. Assessment Information 4. Areas of Concern 5. Preferred Professionals 	This field is required Save Changes Undo Changes		
Renovations			
Finalize	Previous	Next	







Renovations

In this section, we will collect general information about any previous or upcoming renovations.

Click the Next button below to continue.

Document Upload

Welcome

Student

Questions

Renovations

2. Renovation Information

Building Information

Demographics

Lead-Based Paint

....

Т́т́

۲

Finalize

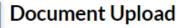
1. Overview

Previous



	Renovations		
Welcome	Has your facility gone through major renovations since the most recent lead-based paint assessment was conducted?		
Building Information	Yes	~	
Student Demographics	Does your facility have any upcoming renovations planned or scheduled?		
Lead-Based Paint Questions	Yes	~	
Renovations	When are the renovations scheduled?		
1. Overview	mm/dd/yyyy		
2. Renovation Information			
Document Upload	Please provide a brief description of the planned renovations.		
Finalize		11	
	This field is required		
	Save Changes Undo Changes		
	Previous	Next	





In this section, you will be instructed to upload any documents that were indicated as available for electronic upload throughout the survey.

Building Information

Student Demographics Lead-Based Paint Questions

Welcome

Renovations

Document Upload

Overview
 Lead-Based Paint-Free
 Attestation for New Buildings
 Property Tax Record



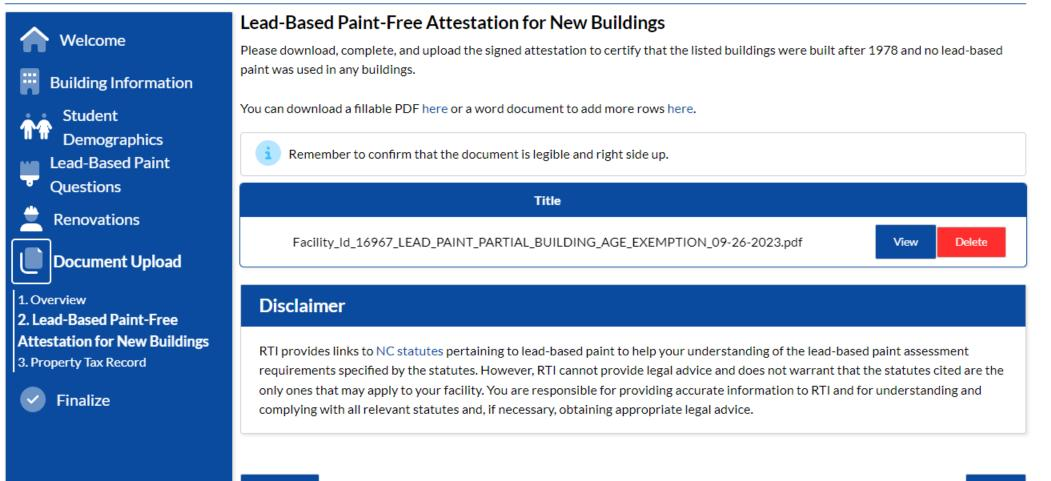


.pdf document type is recommended

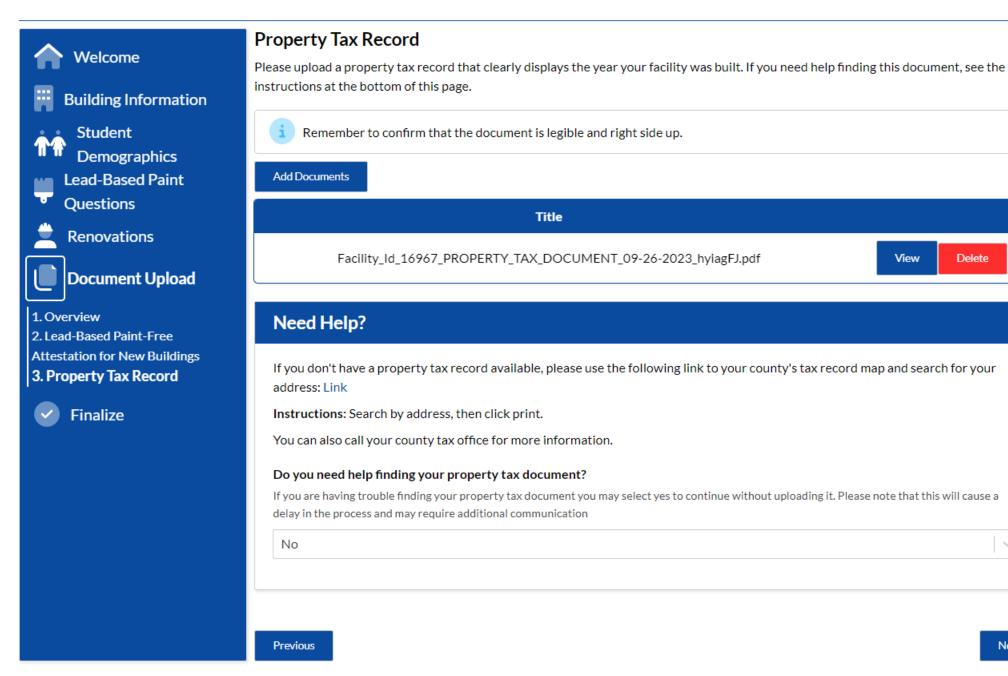
Click the Next button below to continue.







Previous



 \sim

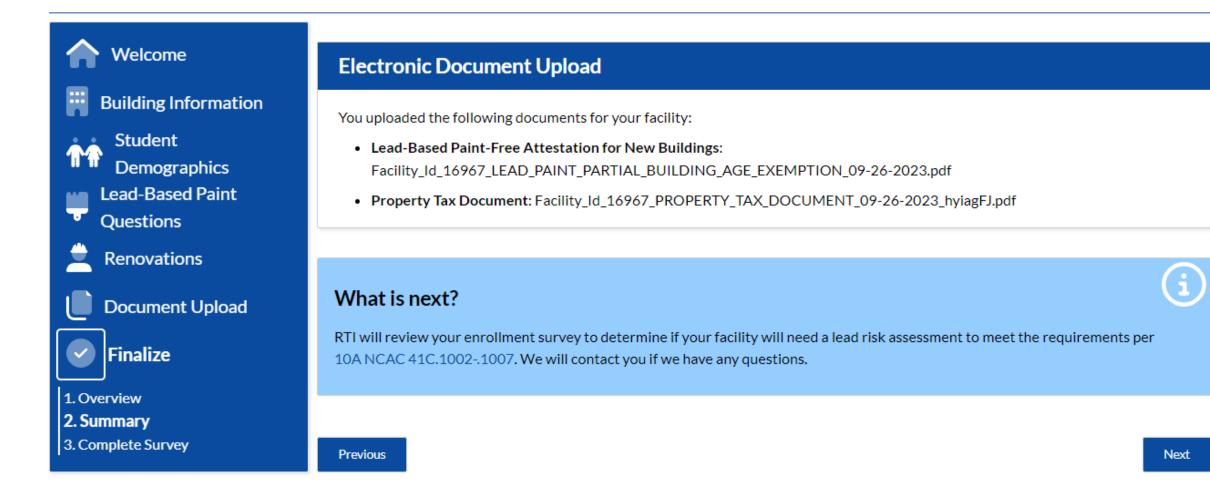
View

Delete

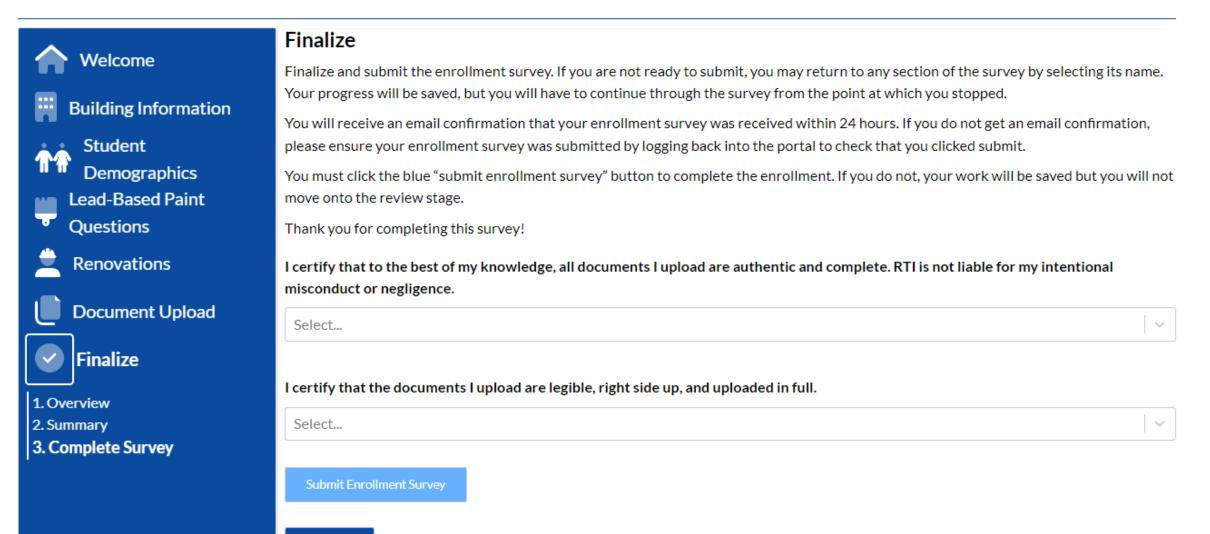


A	Finalize
Welcome	In this section, we ask you to finalize your survey.
Building Information	Click the Next button below to continue.
Student Demographics	
Lead-Based Paint	
Questions	
🚊 Renovations	
Document Upload	
Finalize	
1. Overview	
2. Summary	
3. Complete Survey	Previous









Previous